



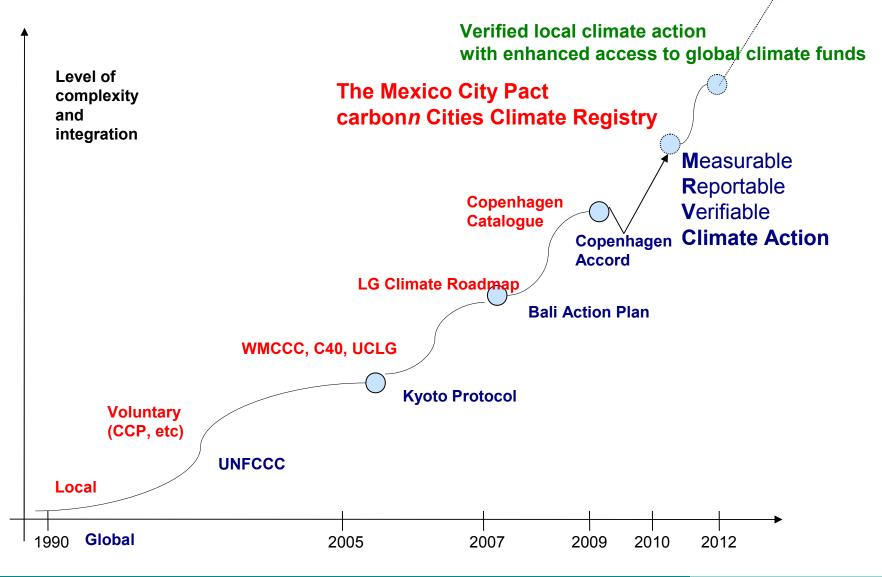
# Presenting carbonn Cities Climate Registry

## ICLEI – Local Governments for Sustainability



www.iclei.org/

# **Local vs Global Climate Action**



© ICLEI 2010





© ICLEI 2010

# Selected Existing Process/Initatives for GHG Accounting/Reporting











# **Local Greenhouse Gas Emissions**

# Government Operations













Community

**Activities** 

### © ICLEI 2010

### www.iclei.org/

# Measurable-Reportable-Verifiable Local Climate Action!

- Measurement; identify and monitor
- Reporting; informed decision making and transparency
- > Verification; accountability and comparability
  - Trigger action
  - Raise awareness
  - Facilitate prioritization
  - Enhance access to funds



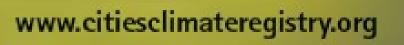
## Mexico City Pact, Art. 4

We agree to make our actions transparent and provide regular information and data so that our efforts can be measured, reported and verified.

Register our emission inventories, commitments, climate mitigation and adaptation measures and actions.

We will enter our climate actions in the carbonn Cities Climate Registry.

A mechanism by cities for cities.





### www.citiesclimateregistry.org



# a mechanism that encourages local governments to report regularly public level information on,

climate commitments,

GHG emissions inventories,

mitigation/adaptation actions

- based on the <u>experience</u> of voluntary local climate action dispersed globally,
- *inspired by* the <u>vision</u> of Local Government Climate Roadmap
- *built upon* the <u>success</u> of the Copenhagen World Catalogue of Local Climate Commitments
- *guided by* the <u>provisions</u> of International Local Government GHG Emissions Analysis Protocol (IEAP)
- *linked to* the <u>enhanced global climate action</u> now, up to and beyond 2012

© ICLEI 2010

Carbonn Cities Climate Registry helps local governments to:

- ensure transparency, accountability and comparability of local climate actions
- demonstrate leadership
- initiate a process to have direct access to global climate funds

Carbonn Cities Climate Registry helps <u>national governments and global climate</u> <u>community to to:</u>

- have a better understanding of ambitions, performance and achievements of local climate action
- formulate appropriate involvement of local governments in;
  - Nationally Appropriate Mitigation Actions (NAMA) and global Registry
  - Existing and new funds on Mitigation, Adaptation
     Technology Transfer and Capacity Building

A global mechanism to help the World count on local climate action



#### Home

About

- Cities
- carbonn Cities
   Climate Index
- Join the cCCR
- Tips for local climate action
- FAQs

### cCCR

### Cities registered towards a low-carbon, climate-resilient future.

The carbon *n* Cities Climate Registry (cCCR) helps cities and local governments make climate commitments the world can count on. The cCCR was developed *by* local governments *for* local governments.

The cCCR enables cities and local governments to publicly register their greenhouse gas reduction **commitments**, report **performance** and showcase **actions**.

The cCCR ensures that local climate action is **measurable**, **reportable** and **verifiable**, and that data are consistent with the standards of the global climate regime.

The cCCR supports the global credibility of local climate action and ensures transparency, accountability and comparability.



The carbon n Climate Cities Registry is launched at the World Mayors Summit on Climate, 21 November 2010 in Mexico City.



A global mechanism to help the World count on local climate action



### Partners

Under the auspices of the World Mayors Council on Climate Change and with the endorsement of United Cities and Local Governments and the Club of Madrid, the carbon n Cities Climate Registry (cCCR) has been developed with support from ICLEI – Local Governments for Sustainability and the Government of Mexico City. The cCCR will be operated by the Bonn Center for Local Climate Action and Reporting – carbon n®.



•I.C\*L•E•I Local Governments for Sustainability

United Cities and Local Governments Cités et Gouvernements Locaux Unis Ciudades y Gobiernos Locates Unidos



Ciudad México Cuital en Merinade





#### Home

About

#### Partners

Contact

- Cities
- carbonn Cities
   Climate Index
- Join the cCCR
- Tips for local climate action
- ♥ FAQs

# Carbonn Cities Climate Registry cCCR Signatory and Pioneer Cities



# cCCR Signatory Cities (138 as of 21.11.2010)

Express <u>willingness to disclose</u> information on commitments, emissions and actions (Signatories pursuant to Art. 4 of the Mexico City Pact)



## cCCR Pioneer Cities (5 as of 21.11.2010) Sign the Mexico City Pact <u>and start</u> reporting *commitments, emissions* and *actions* through carbonn

# **Evolution from cCCR Signatory to cCCR Pioneer;** To start reporting in at least one field

### - Climate Reduction Commitments

Government and/or community level

Absolute or Business-As-Usual

CO<sub>2</sub>, CO<sub>2</sub>eq, Carbon Intensity, Renewable Energy and Energy Efficiency

### - GHG Emissions Performance:

Guided by the International Local Government GHG Emissions Analysis Protocol (IEAP)

Prepared for Government and Community sectors

### - Climate Actions:

*Mitigation*; buildings, facilities, transport, waste and other areas

Adaptation; water, coast, land management, health, agriculture-food, other

Status; Completed, In Progress, Search for Funding

*Fields*; awareness raising, capacity building, legislation, technology investment

Finance; municipal, subnational/national, ODA and Climate Funds

# cCCR Pioneers; 5 cities, 5 continents

	Reduction Commitments	GHG Inventories	Mitigation/Adaptation Actions/Action Plans
Calgary, Canada	3 Government 3 Community	2009 Government 2009 Community	6 Mitigation 1 Adaptation 4 Action Plans
Cape Town, S. Africa	3 Government 3 Community	2007 Government 2007 Community	4 Mitigation 2 Adaptation 2 Action Plans
Copenhagen, Dehmark	1 Community	2009 Community	4 Mitigation 3 Action Plans
Mexico City, Mexico	3 Government 3 Community	To be reported soon	3 Mitigation 3 Adaptation 1 Action Plan
Nagpur, India	1 Government 1 Community	2007 Government 2007 Community	4 Mitigation 1 Action Plan

© ICLEI 2010

www.iclei.org/

A global mechanism to help the World count on local climate action



 Home
 About
 Cities

 cCCR Signatories
 cCCR Pioneers

 carbonn Cities Climate Index
 Join the cCCR
 Tips for local climate action

C FAQs

B carl

carbonn Cities Climate Registry Pioneers

In alphabetical order



Latest Government GHG inventory in 2009 Latest Commit MyGHG inventory in 2009 3 commitments 8 actions



R 2 Commitments R 2 actions Crites Climate Report Page 1 | Page 2

Calgary, Canada



Cape Town, South Africa

Latest THIS CITY WORKS FOR YOU 6 action 6 action

Latest Goue nime it GHG live intory in 2007 Latest Comm in Hy GHG live intory in 2007 6 commitme into 6 actions

Clifes Climate Report Page 1 | Page 2



#### Copenhagen, Denmark

LatestGowenimentGHG have nory (b) be reported soon) LatestComminityGHG have nory in 2009 1 commitment 4 actions

Clifes Climate Report Page 1 | Page 2



#### Mexico City, Mexico

LatestGovernmentGHG inventory (b be reported soon) LatestComminityGHG inventory (b be reported soon) 6 commitments 6 actions

Citles Climate Report Page 1 | Page 2



#### Nagpur, India

Latest Government GHG inventory in 2007-8 Latest Committy GHG inventory in 2007-8 2 committee to 4 actions

Clites Climate Report Page 1 | Page 2



A global mechanism to help the World count on local climate action

### City Climate Report: Copenhagen

Performance & Commitments



Powered by

#### Home

S About

#### Cities

cCCR Signatories cCCR Pioneers

carbonn Cities
 Climate Index

Join the cCCR

 Tips for local climate action

FAQs

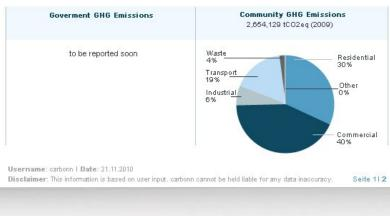


Denmark, Europe Population (2010): 528,208 Territory Size: 91 km²

#### Commitments

	Government	Community
CO2eq reduction target:	100 % by 2025 (2005)	100% by 2025 (2005)
CO2 reduction target:		-
Carbon intensity target:	1	
Renewable energy target:		
Energy efficiency target:		*
GHG emissions	: Commitments	
GHG emissions 2004 2006 2008 2010 -25 -50 -75	2012 2014 2016 2018	2020 2022 2024 2026
ца с -26		
50 -50		
P -75		
· 100		
0	Governme	ent & Community GHG target 🧿

#### Performance



Imprint

A global mechanism to help the World count on local climate action

### Climate Report: City of Cape Town

Actions



#### Home

#### S About

#### Cities

cCCR Signatories cCCR Pioneers

carbonn Cities
 Climate Index

Join the cCCR

 Tips for local climate action

FAQs



South Africa, Africa Population (2010): 3,700,000 Territory Size: 2,455 km²



#### Mitigations actions

Action Title	Sector	Field	Funding Source	Status
Solar Water Heater Roll Out	Buildings	Technology	Local	In progress
Integrated Rapid Transport System (IRT)	Transport	Technology	Local	In progress
Waste To Energy Projects	Waste	Technology	Local	In progress
Improved Energy Efficiency in City operations and facilities	Facilities	Technology		In progress

#### Adaptation actions

Action Title	Sector	Field	Funding Source	Status
Sea Level Rise Risk Assessment	Coastal Development	Awareness	Local	Completed
Installation of ceilings in low income homes (thermal efficiency)	Public Health	Awareness	Local (Sub)national	In progress

#### Action plans

City of Cape Town Energy and Climate Action Plan
 City Adaptation Plan of Action

Username: carbonn | Date: 21.11.2010 Disclaimer: This information is based on user input, carbonn cannot be held liable for any data inaccuracy. Seite 112



-

Imprint

A global mechanism to help the World count on local climate action

## City Climate Report: Mexico City



#### Home

S About

#### Cities

cCCR Signatories cCCR Pioneers

carbonn Cities
 Climate Index

Join the cCCR

 Tips for local climate action

FAQs



Mexico City Mexico, Latin America Population (2010): 8,720,916 Territory Size: 1,485 km<sup>2</sup>



#### Mitigations actions

Action Title	Sector	Field	Funding Source	Status
Transport Corridors	Transport	Technology	Local International (ODA) Climate Financing	In progress
Solar Energy Use Regulations	Energy	Legislation Technology	Local	In progress
Taxi Replacement Program	Transport	Legislation Technology	Local	In progress

#### Adaptation actions

Action Title	Sector	Field	Funding Source	Status
Recovery of the Rivers Magdalena and Eslava	Other	Awareness	Local	In progress
Green Roofs Program	Other	Awareness Legislation	Local	In progress
Restoration of Ecosystems and Compensation for Maintaining Environmental Services	Land Management	Awareness Legislation	Local	In progress

#### Action plans

• Mexico City's Climate Action Program

Username: carbonn I Date: 21.11.2010
Disclaimer: This information is based on user input, carbonn cannot be held liable for any data inaccuracy.
Seite 112



ا سال

Imprint

# carbonn Cities Climate Index; A future feature of cCCR

- Ensuring a global coverage
- A voluntary action of the cCCR Pioneer Cities
- Differentiation between commitments, actions, and performance
- Differentiation between emissions by the local government and by the community
- Inclusion of and differentiation between mitigation and adaptation measures or actions
- Inclusion of planned and completed actions
- Differentiation between types of emissions and level of reporting

### © ICLEI 2010



Q City Search Login

carbonn® Cities **Climate Registry** 

city

64......