

Renewables in Cities 2019 Global Status Report

COP25, Madrid, Spain UNFCCC Side Event

Lea RANALDER
6 December 2019



Renewables in Cities 2019 Global Status Report

First annual stocktake of renewable energy in cities

The report features:

- 1. Cities in the Renewable Energy Transition
- 2. Drivers for Renewable Energy in Cities
- 3. Urban Policy Landscape: Targets and Policies
- 4. Urban Renewable Energy Markets
- 5. Mobilising Finance and Enabling Business Models
- 6. Citizen Participation





experts contributed to the REC-GSR working alongside an international authoring team and the REN21 Secretariat




61%

of contributors are new members of the REN21 Community, indicating the attractiveness of this focus on cities in the energy transition



More tha

interviews were conducted with city or sector-specific experts from around the world






Cities in the world

Bring cities to the energy debate, the energy debate to cities





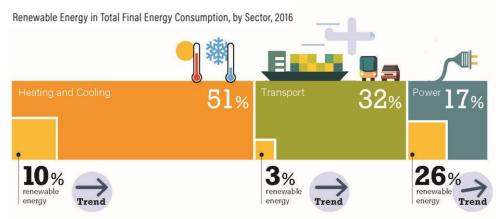




Beyond power

Over 80% of demand for heating, cooling and transport

- Globally, around 26% of electricity is renewable
- Renewables lagging behind in heating, cooling and transport
- Heating and cooling
 - approx. 50% buildings / 50% industry
 - local markets
- Urban transport: 40% of final energy in transport sector



Note: Data should not be compared with previous editions of the Renewables Global Status Reports. Electricity also supplies final energy demand in the heating and cooling sector (7.1% in 2016), and transport sector (1.1% in 2016). Source: Based on OECD/IEA.



Drivers for renewable energy

Cities pursue renewables to meet a range of objectives

- Climate change
- Ensuring healthy living environment addressing air pollution
- Reducing municipal costs
- Economic development
- Local jobs
- Energy security
- Access to energy

Drivers and Opportunities for Urban Renewable Energy



Cities have a direct responsibility for their residents



Air Pollution – a driver for renewable energy

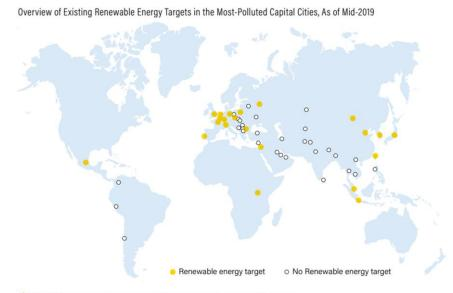
Outdoor air pollution drives renewable energy uptake in cities

- Outdoor air pollution:~ 4.2 million premature deaths
- 9/10 people worldwide regularly exposed
- High economic cost:

- OECD: USD 1.8 trillion

- BRICS: USD 3 trillion

- Almost half of the world's most polluted capital cities have an renewable energy target
- In 2019, 35 cities: air pollution reduction targets and clean air policies





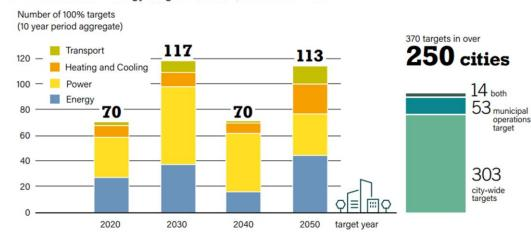
Cities have ambitious targets, not only in the power sector

Target and vision setting for municipal operations and city-wide energy

Ambition tends to be:

- Higher: cities target larger shares of renewables than national counterparts
- Broader: cities also set targets in heating, cooling and transport sectors
- 250 cities worldwide have adopted some form of 100% renewables target

100% Renewable Energy Targets in Cities, As of Mid-2019



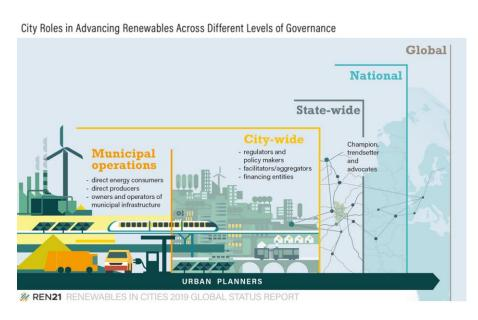
Note: By mid-2019, 370 targets in over 250 cities have been identified. In addition, several 100% target exist in villages as well as provinces around the world. Data included in this figure were compiled by REN21, ICLEI and The Global 100% Renewable Energy Platform with material provided by a variety of stakeholders, including CDP, CAN, C40, IRENA, Sierra Club, Renewable Cities (2018); and may not be comprehensive.



Marginal city influence

Cities' Multiple Roles in the Energy Transition

Role in decarbonising municipal operations and city-wide energy use



	Municipal	City wide	State/ Provincial	National
Target setters	***	***	***	
Energy consumers	***	**	**	
Energy producers	***			
Owners & operators of infrastructure	***	***		
Regulators & policy makers	***	***		
Facilitators/aggregators	***	***		
Financing entities	***	***		
Urban planners	***	***		
Champions, trendsetters and advocates	***	***	***	***

■ "Secondary" city influence


■ ■ ■ Direct city influence



Policies and actions in municipal operations

Advancing renewable energy in municipal operations

- Procuring renewable energy for consumption of municipal operations
- Scaling-up renewable generation on public buildings (e.g. Solar PV, solar thermal)
- Integrating renewable energy in district energy networks and and switching municipal fleets to biofuels and EVs
- Using municipal waste and wastewater to generate biogas, biomethane



REN21 RENEWABLES IN CITIES 2019 GLOBAL STATUS REPORT


Cities leading by example, shifting to renewables in municipal operations



Beyond municipal operations

Cities are using regulatory policies to advance renewable energy city-wide

- Regulators and policy-makers: creating environment for city-wide renewable in power, heating and cooling
 - Building codes requiring zero-emissions
 - Solar power mandates
- Facilitating renewable deployment for other actors in urban environment (businesses, citizens, communities, places of worships, urban delivery companies)
 - Raising awareness about RE benefits
 - Contribute to knowledge sharing and dialogue





Beyond the city

Cities are champions for renewable energy at the global scale

- Champions, trend setters and advocates at the national level
 - Pushing for higher ambition
 - Proving the viability of renewables
- Inspiring and learning from other cities worldwide, organisation city networks



Cities cannot advance the transition to renewable energy transition alone



Multi-level governance

Cities need the support from national governments to realise renewable energy

- City power and authority over energy issues
 - is often limited, in particular in Asia, Latin America and Middle East
 - cities cannot achieve sustainability alone
- Conflicting/unsupportive national policies
 - building codes, vehicle regulation
 - national fossil-fuel subsidies

Average Annual Subsidies for Fossil Fuel Use in Urban Areas, by Sector, in the OECD and BRIICS Countries, 2015-2016

Total

Households

Transport

Industry and business

25%

33%

24%

17%

Note: Subsidies for fossil fuel consumption in urban areas were identified for most countries. OECD = Organisation for Economic Cooperation and Development; BRIICS = Brazil, Russian Federation, India, Indonesia, China and South Africa. A further USD 2: Thillion in subsidies in urban areas of the selected countries goes to fossil fuel use in social and public services (too small to be included in figure).

REN21 RENEWABLES IN CITIES 2019 GLOBAL STATUS REPORT

Cities cannot advance renewable energy transition in isolation



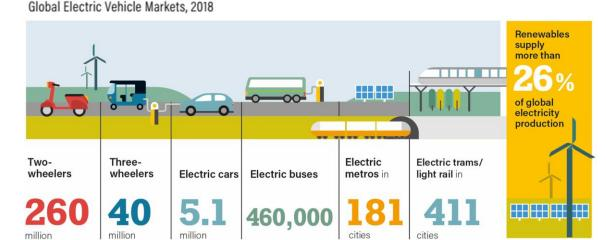




Urban markets: Electric vehicles in cities

Electrification of urban transport beyond metros and light rails

- Transport electrification is expanding rapidly
 - Increased 11% globally in 2018
- Emergence of new forms of emobility







Citizen Participation

06 Dec 2019, Madrid



Citizen engagement key for the energy transition

Citizens can actively shape the renewable energy infrastructure of their cities

- Consumer choice: choosing among suppliers and switching to green
- Prosumers: households/businesses generating renewable energy
- Community renewable energy projects: not only a rural phenomenon but have also emerged in cities
- Participatory governance is important to gain public trust



Public support in cities is important to drive the energy transition outside city boundaries



In conclusion

Cities and renewable energy – taking advantage of each other

- Renewable energy in cities
 - Nature of renewable energy empowers cities to become key players in the energy transition
 - Renewables offer cities the opportunity to achieve a wide range of objectives: air pollution, economic growth, etc
- Cities in renewable energy
 - Various roles: target setters, energy consumers & producers, policy makers and regulators, facilitator, etc.
 - Advancing renewable energy in all end-use sectors





From an energy consumer to a change agent of the energy transition



In conclusion

How to take advantage of the opportunities

- Strengthen data on renewable energy in cities
 - Inform decision makers
 - Change historic perception
 - Bridge cities and energy debates
 - Track advancement
- Align policies across the national, sub-national and local level
- Empowering cities: increase the awareness of their role in the energy transition



Better data to inform decision makers in all relevant sectors



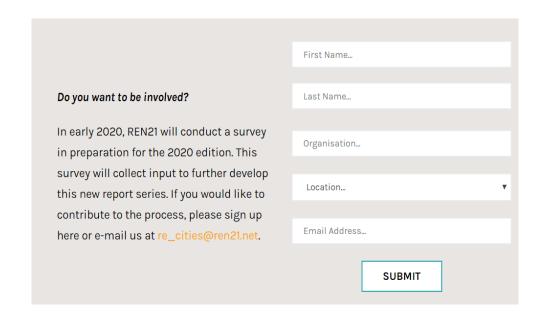
Contribute to the Renewables in Cities 2020 Global Status Report

Become part of a community to advance renewable energy in cities

Contact us to get involved!

re cities@ren21.net

www.ren21.net/cities







QUESTIONS?

Lea.ranalder@ren21.net